# design

# Fabrice Executive Desk

# **FABRICE** Executive Desks





# **FEATURES**

- High quality wood veneer or impact-resistant melamine, combinations
- Solid thick tabletop and elegant legs from folded steel band with rounded edges
- Grommet with metal frame and box for power socket for simple wire management
- Easy assembling



# 8 types of desks

- R/H and L/H;
- R/H and L/H with modesty panel;
- R/H and L/H with fixed pedestal;
- R/H and L/H with modesty panel and fixed pedestal.

# Supplementary unit

- Affixed with plates to the longer edge of the desktop;
- 1400x800 mm, H=750 mm.

# Desktop

- 36 mm MFC (melamine) with 2 mm ABS edging;
- 37 mm chipboard covered in wood veneer with 1,5 mm edging;
- Grain direction runs the length of the desktop:
- 1800x900/2200x900 mm;
- Desk height 750 mm;
- 420x140 mm cut-out for grommet and power socket box.

### Modesty panel

- 36 mm MFC (melamine) with 2 mm ABS edging;
- 37 mm chipboard covered in wood veneer with 1,5 mm edging.

### Legs

- Folded steel band 60x10 mm;
- Powder coated metal or polished chrome;
- Hard felt pads glued to the bottom of the legs, H=10 mm;
- Fastened with screws ("metal to metal").

# Rectangular grommet with metal frame

- 18 mm MFC (melamine) or 19 mm chipboard covered in wood veneer matching the desktop;
- Grommet dimensions 380x135 mm;
- · Hinges with soft closing;
- Folded steel band metal frame 12 mm width on top;
- Metal frame dimensions 445x170 mm:
- Powder coated metal or polished chrome.

# Box for power socket block

- 16 mm MFC (melamine) or chipboard covered in wood veneer matching the desktop:
- Inside dimensions 420x145 mm, H=115 mm (incl. desktop);
- Round black plastic cable port at the centre of long side, Ø60 mm.

# Fixed pedestals

- 900x600 mm with two drawers and a pull-out drawer for suitcase, handbag or computer case;
- L/H (left) or R/H (right);
- Base leg made of folded steel band -60x8 mm;
- H=615 mm (carcass 500 mm; base leg – 115 mm);
- Other technical information matches the one covered in "Fabrice pedestals".





# Optional



Power socket blocks



Cable ducts



Leather table mats

# Fabrice Pedestals



# **FEATURES**

- High quality wood veneer, impact-resistant melamine or combinations
- Different thickness combinations of facade panels, lowered top panel
- · The inside of the top drawer is coated with black genuine leather

# TECHNICAL INFORMATION

- 900x600 mm with two drawers and a pull-out drawer for suitcase, handbag or computer case;
- 1200x600 mm with two drawers and height adjustable shelf with double doors:
- L/H (left) or R/H (right);
- H=517 mm.

# Carcass

- 18 mm MFC (melamine) with 1 mm ABS edging;
- 19 mm chipboard covered in wood veneer with 1,5 mm edging;
- · Grain direction runs horizontally;
- Top panel lowered by 20 mm;
- Grain direction of the top panel matches the tabletop.

# Facade and back panels

- Combination of 18/19 mm and 25 mm thickness panels;
- 18/25 mm MFC (melamine) with 1/2
- · mm ABS edging;
- 19/25 mm chipboard covered in wood
- veneer with 1,5 mm edging;
  Grain direction runs horizontally;
- Asymmetrical composition of the facade and the back panels;

Doors - hinges with soft closing function, opening angle - 95°.

### Drawers

- 16 mm MFC (melamine) with 1 mm ABS edging;
- 16 mm chipboard covered in wood
- · veneer with 1,5 mm edging;
- Maximum drawer load 30 kg;
- Pull-out and top drawers full extension rails with soft closing;
- Bottom drawer rails with rejection and opening system TIP-ON (no handles);

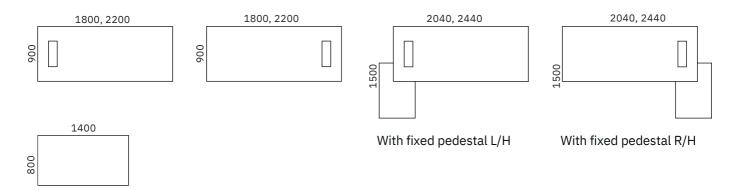
The inside of the top drawer is coated with black genuine leather.

### Base

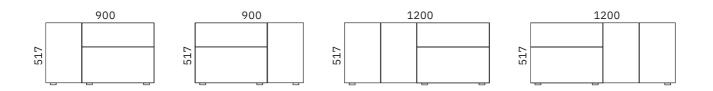
- Black plastic height levelling feet, adjustable from inside, H=17 mm (+8 mm):
- The specified height of the unit includes the height of the feet.



# Desk / Desk With Pedestal



# **Pedestals**



# Fabrice Executive Desk/Colours design



# **Melamine**

1 Group











2 Group












Metal

1 Group











2 Group



Chrome (H)

# design







