design

FENDI Operational Desks





FEATURES

- Easy and fast assembling / disassembling "metal to metal" construction
- Just one tool for assembling
- Bolted connections (without screws)



Desks

Desktop

 0,98" MFC (melamine) with 0,07" ABS edging.

Legs

- Welded metal construction from 0,47" tube;
- Powder coated metal;
- Plastic feet with height levelling (+0,39").

Metal beam (under desktop)

- Metal tube 1,57" x 0,78" and 0,78" x 0,78";
- Powder coated metal, color matches the legs.

Grommet

- Semi-transparent matte plastic in grey outline;
- Ø 3,14".

Fixed cabinets

Carcass and shelves

 0,7" MFC (melamine) with 0,03" ABS edging.

Doors

- 0,7" MFC (melamine) with 0,03" ABS edging;
- Handleless doors with aluminum profile in between for easy opening.

Fittings

- · Cams with connecting bolts;
- Fast assembling hinges (do not require any tools to connect hinges and plates);
- · Without soft closing.

Plastic legs

Black plastic height levelling feet, H = 0,9" (+0,39").

Cabinet fixed on 2-desk bench

Carcass and shelves

• 0,7" MFC (melamine) with 0,01" ABS edging.

Doors

- 0'7" MFC (melamine) with 0,03" ABS edging;
- No handles.

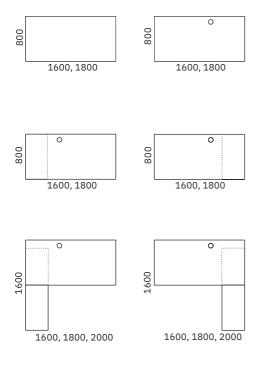
Metal supports

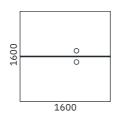
- Welded metal construction from 0,47 metal tube;
- Powder coated metal.

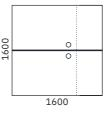
Fittings

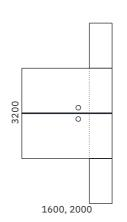
- · Cams with connecting bolts;
- Fast assembling hinges (do not require any tools to connect hinges and plates);
- · Gas spring;
- With soft closing.

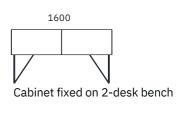
RANGE













Optional



Fittings for desktop connection (2 pcs.)



Power socket blocks



Cable trays



Cable ducts



Cable clips



Screens



Modesty panels



Cabinet placed on 2-desk bench

Fendi / Colours



Melamine

1 Group









2 Group











Sand Ash (D3)

Dark Walnut (D4)

Metal Frame







Black (A)

Grey (M)

White (E)

design







