Auraadesign.co.uk

design

ALFIO DESKS



Thanks to its sit-stand worktop adjustment system, the Alfio desk keeps users moving and generally improves well-being at work.



Alfio desks can be fitted with either a manual crank or an electric drive, and come in both individual and shared-structure versions. Meeting tables are also available.



2 types of adjustment system



Manual crank Retracts below the worktop H.71.5 to 115.5 cm



Electric drive Control panel with 4-position memory function H.65 to 130 cm



Versatile & ergonomic



Powerful & quiet Twin drive system (one in each leg upright)

OptimisedSingle height-adjustable structure for worktops of width 120 to 180 cm

technology (on the electric drive version)

Built-in anti-collision

Safe

Cable management Cable trough spanning the 2 legs (shared-structure versions only)

[o] Options



CastorsWith brakes, dia. 40 mm
(suitable for all floor types)



Cable channelFor shared-structure desks





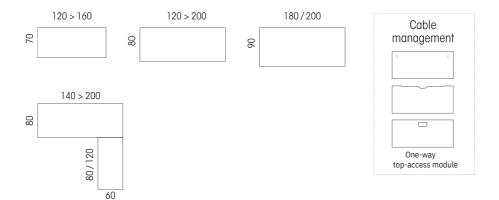
Work



Meet

Overview


Individual desks



Shared-structure desks

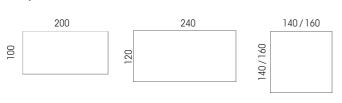
Desktop screens


For shared-structure desks





Meeting tables (only available with electric drive)



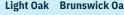


Shade card

Melamine

Worktops (thk 25 mm)







Coffee Oak



Metal Legs







design









Hub Spaces, 582 Honeypot Lane, Stanmore, HA7 1JS, UK www.auraadesign.co.uk 020 3915 8008 info@auraadesign.co.uk